ES0501-40

5-port 10/100/1000M PoE Gigabit Ethernet Switch with 4 PoE+ Ports

Quick Installation Guide





Copyright © EverFocus Electronics Corp, Release Date: September, 2013

Notice: This content is subject to be changed without notice.

FCC Warning

This device has been tested and found to comply with limits for a Class A digital device, pursuant to Part 15 of FCC Rules. These limits are designed to provide reasonable protection against harmful interference when the equipment is operated in a commercial environment. This equipment generates and radiates radio frequency energy and, if not installed and used in accordance with the user's manual, it may cause interference in which case users will be required to correct interference at their own expenses.

CE Warning

This is a Class A product. In a domestic environment, this product may cause radio interference in which case the user may be required to take adequate measures.



1. Introduction

This switch provides 5 10/100/1000M ports. It is designed for easy installation and high performance in an environment where traffic is on the network and the number of users is increased continuously.

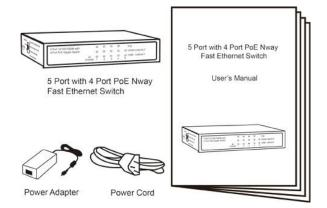
It consists of 4 PoE/PSE ports and can solve the limitation of outlet locations. In addition, it will offer a system designer more flexible solution to locate the network device everywhere.

The compact desktop size is specifically designed for small to medium workgroups. It can be installed where space is limited; moreover, it provides smooth network migration and is easy to upgrade the network capacity.

2. Package Contents

Before you start to install this switch, please verify your package that contains the following items:

One PoE+ Gigabit Ethernet Switch
One Power Adapter
One Power Cord
One Quick Installation Guide



Note: If any of these items is missing or damaged, please contact your local supplier for the replacement.

3. Key Features

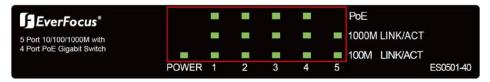
- 5 Port 10/100/1000M Nway (Auto-negotiation) Switch with 4 PSE/PoE ports
- 4-port shares total power 40W (Option: 70W) and support the Max. 30 W for each PSE/PoE port
- Palm size with metal case
- Auto-learn of networking configurations
- Auto-detect full/half-duplex modes for any port
- Dedicated full-duplex 2000Mbps bandwidth
- Store-and-Forward switching methods
- IEEE 802.3x flow control for full-duplex and back-pressure flow control for half-duplex
- Non-blocking & Non-head-of-line blocking full wire speed forwarding
- Auto-MDI/MDI-X function for any port
- Smart plug & play

4. Front Panel (LEDs)

LED Indicators of 5 Port with 4 PoE/PSE 10/100/1000M Switch

LED	Status	Description
Power	On	Power is on.
	Off	Power is off.
100M or 1000M LINK/ACT	On	Port is for connection.
	Off	No connection.
	Flashing	Data is transmitting or receiving
PoE	On	Port is linked to Power Device
	Off	No Power Device is connected

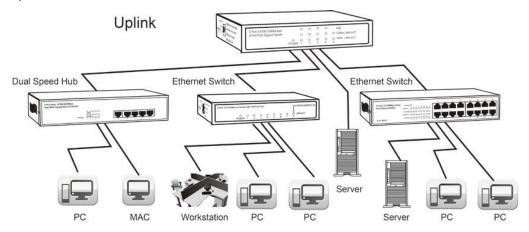
LED Display



5. Connections

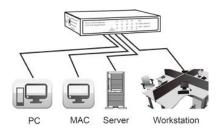
Switch/Hub to this 5 Port with 4 PoE/PSE 10/100/1000M Switch

This switch provides automatic crossover detection functionality for any port. It is simple and friendly to up-link to another switch without crossover cable.



6. PC/Other devices to this 5 Port with 4 PoE/PSE 10/100/1000M Switch

Via a twisted pair cable straight through, this switch can be connected to PCs, servers and other network devices.



7. Power Device to this 5 Port with 4 PoE/PSE 10/100/1000M Switch and

getting 48V power source through a Cat. 5 cable

Using Cat. 5 twisted-pair cables to connect power devices to port 1~4 of this switch. This switch will supply 48V power to each power device via a Cat. 5 twisted-pair cable. Please make sure that the power Device should also comply with IEEE 802.3af /at standard.

Rear Panel (Power)

Power is supplied by an external DC power adapter.



8. <u>Technical Specifications</u>

IEEE 802.3af / at	
IEEE 802.3 10BaseT	
IEEE 802.3u 100BaseTX	
IEEE 802.3ab 1000BaseT	
IEEE 802.3x Flow control	
Number of Ports: 5 10/100/1000BaseT(X) with 4 PoE/PSE Ports	
MAC Address: 1K	
Buffer Memory: 832K bits	
Method: Store and Forward	
1000Mbps port – 1,488,000pps	
100Mbps port – 148,800pps	
10Mbps – 14,880pps	
10/100/1000BaseTX Cat. 5 UTP/STP	
Per Port:100M LINK/ACT, 1000M LINK/ACT, PoE	
Per Unit: Power	
DC 48V / 1.45A	
48V/DC	
40 Watts	
Option: 70 Watts (Max)	
130 × 97 × 24 mm	
(L x W x H)	
1.3kg	
0 to 40℃	
-20 to 90℃	
10 to 90% RH (non-condensing)	
FCC Class A, CE	

EverFocus Electronics Corp.

EverFocus Taiwan:

12F, No.79, Sec. 1, Shin-Tai Wu Road,

Hsi-Chih, Taipei, Taiwan
TEL: +886 2 2698 2334
FAX: +886 2 2698 2380
www.everfocus.com.tw
marketing@everfocus.com.tw

EverFocus China - Beijing:

Room 609, Technology Trade Building, Shangdi Information Industry Base, Haidian District, Beijing 100085, China

TEL: +86 10 6297 3336~39 FAX: +86 10 6297 1423 www.everfocus.com.cn marketing@everfocus.com.cn

EverFocus USA - California:

1801 Highland Avenue, Unit A, Duarte, CA 91010, USA

TEL: +1 626 844 8888 FAX: +1 626 844 8838 www.everfocus.com sales@everfocus.com

EverFocus Japan:

5F, Kinshicho City Building, 2-13-4 Koto-Bashi,Sumida-Ku, Tokyo, 130-0022, Japan

TEL: +81 3 5625 8188 FAX: +81 3 5625 8189 www.everfocus.co.jp info@everfocus.co.jp

EverFocus India:

Suite 803, Housefin Bhavan, C-21, Bandra Kurla Complex, Bandra (East),

TEL: +91 22 6128 8700 FAX: +91 22 6128 8705 www.everfocus.in sales@everfocus.in

Mumbai 400051, India

EverFocus Europe - Germany:

Albert-Einstein-Strasse 1, D-46446

Emmerich, Germany TEL: +49 2822 93940 FAX: +49 2822 939495 www.everfocus.de info@everfocus.de

EverFocus China - Shenzhen:

4F, No. 2, D4 Building, Wan Yelong Industrial Park, Tangtou Road, Shiyan, Baoan, Shenzhen, Guangdong 518101, China

TEL: +86 755 2765 1313
FAX: +86 755 2765 0337
www.everfocus.com.cn
marketing@everfocus.com.cn

EverFocus USA - New York:

415 Oser Avenue, Unit S, Hauppauge, NY 11788, USA

TEL: +1 631 436 5070 FAX: +1 631 436 5027 www.everfocus.com sales@everfocus.com

EverFocus Europe - UK:

Unit 12, Spitfire Business Park, Hawker Road, Croydon Surrey, CRO 4WD, UK

TEL: +44 20 8649 9757 / +44 845 430 9999

FAX: +44 20 8649 9907 www.everfocusuk.co.uk salesuk@everfocus.com



Your EverFocus product is designed and manufactured with high quality materials and components which can be recycled and reused. This symbol means that electrical and electronic equipment, at their end-of-life, should be disposed of separately from your household waste. Please, dispose of this equipment at your local community waste collection/recycling centre. In the European Unionthere are separate collection systems for used electrical and electronic product. Please, help us to conserve the environment we live in!

Ihr EverFocus Produkt wurde entwickelt und hergestellt mit qualitativ hochwertigen Materialien und Komponenten, die recyceit und wieder verwendet werdenkönnen. Dieses Symbol bedeutet, dass elektrische und elektronische Geräte am Ende ihrer Nutzungsdauervom Hausmüll getrennt entsorgt werden sollen. Bitte entsorgen Sie dieses Gerät bei

Bitte entsorgen Sie dieses Gerät bei Ihrer örtlichen kommu Sammelstelle oder im Helfen Sie uns bitte, die Umwelt zu erhalten, in der wir leben

